Campus Advisory Board Meeting



FY 2019-20 Year-End Financial Report
Chancellor Steven Angle & EVC Richard Brown



Challenges and Opportunities

- Enrollment fluctuations
- SACSCOC reaffirmation and financial index score
- Future responses to COVID-19
- COVID-19 impact on athletics and auxiliary units
- Telecommuting workforce
- Capital outlay may become limited
- Philanthropy will continue to be important
- Rightsizing and re-engineering the university



Financial Considerations

- FY 20 financial impact
 - Refunds issued = \$5.94 million
 - Foregone revenue ≈ \$1.4 million
- FY 21 foregone revenue
 - Tuition (1.5% increase) ≈ \$1.76 million
 - Mandatory fees (1.5% increase) ≈ \$395,000
 - State appropriations growth ≈ \$1.95 million
 - State appropriations salary ≈ \$1.56 million
 - Online access fee ≈ \$3.7 million
 - Athletics ≈ \$1.5+ million



Stimulus Funds

Stimulus Funds	CARES Student	CARES Institutional	CARES SIP	THEC CRF
Awarded	\$4,756,890	\$4,756,890	\$467,018	\$688,525
Disbursements	-4,756,890	-2,610,734	-141,692	0
Obligations	0	-1,471,095	0	-688,525
Remaining Funds	\$0	\$675,061	\$325,326	\$0

- Impacted 5,137* students through block grants and emergency funds
- Pro-rated \$2 million to auxiliary units for refunds issued
- Purchased PPE, technology, cleaning services, etc.

*Duplication could occur if student received both block grant and emergency funds.



Year-End Highlights

- University maintained positive fiscal health
- Fund balances are within THEC preferred ranges
 - E&G = 2-5% range; UTC = 4.38%
 - Auxiliary = 3-5% range; UTC = 5.07%
- Auxiliary units are stable
- All notes and bonds payable have a dedicated revenue stream supporting their payments



Carryover Policy

- Automatic Carryovers
 - Lab Fees and F&As
 - Summer school incentives
 - Returned 100% to divisions/colleges/units
- Net Balances
 - Withheld 100% for institutional investments
 - Funded non-recurring budget obligations
 - Contingency for COVID-19 support, if needed



Division Balances

Division	Year End Balance	Approved Carryover	Net Balance
Chancellor	\$21,808	\$-4,938	\$16,870
Academic Affairs	4,198,963	-2,964,687	1,234,277
VCR & Graduate School	1,148,466	-872,217	276,248
Administration and Finance	661,067	-34,531	626,536
Enrollment Mgmt. & Stud. Aff.	402,831	-5,948	396,882
Information Technology	108,031	-108,031	0
Athletics	-471,361	0	-471,361
Comm & Mkt	45,581	0	45,581
Institutional	401,087	138,432	539,519
Auxiliary/Housing	-69,694	-148,660	-218,354
Total	\$6,446,778	-\$4,000,580	\$2,446,198

The figures are not audited.



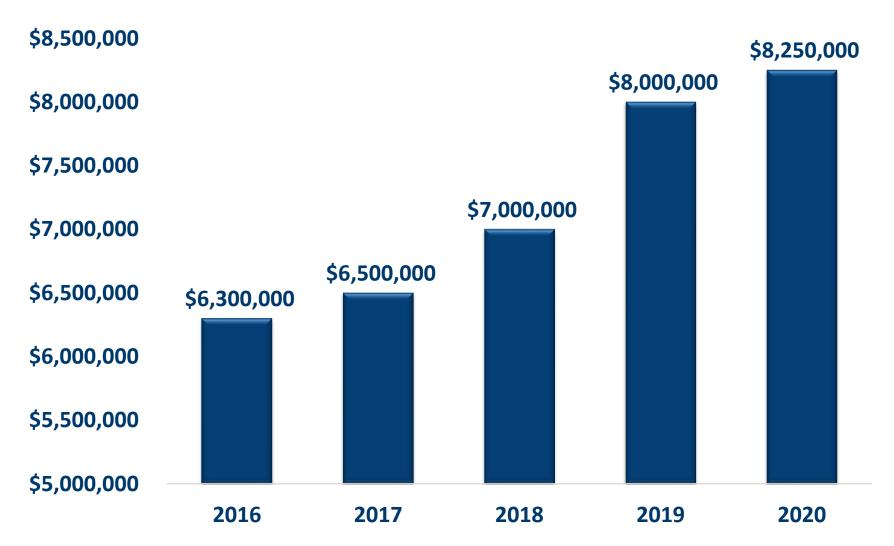
Mandatory Fee Balances

Mandatory Fee	Transfer to Reserves
Green Fee	\$180,485
Facility Fee	1,410,102
Technology Fee	0
Health Fee	156,236
Student Activity Fee	97,132
Debt Service Fee	826,929
Library Fee	120,290
Online Access Fee	-377,469
International Fee	195,502
Transportation Fee	155,002
Mosaic Program Fee	-9,587
Business Differential Fee	462,506
Engineering Differential Fee	252,700
Nursing Differential Fee	152,446
PT Differential Fee	7,516
OT Differential Fee	70,994
Total	\$3,700,783

The figures are not audited.



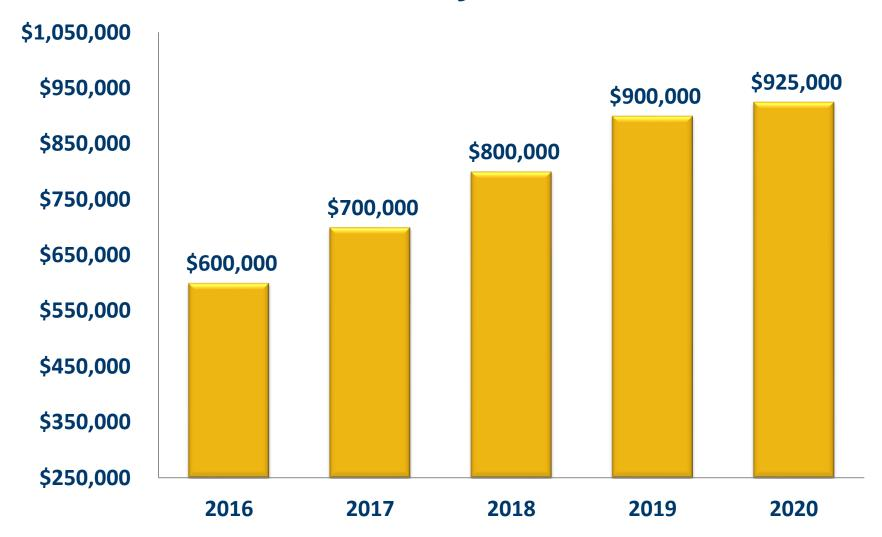
FY 16-20 E&G Fund Balance



The fund balance represents 4.38% of unallocated expenditures and transfers.



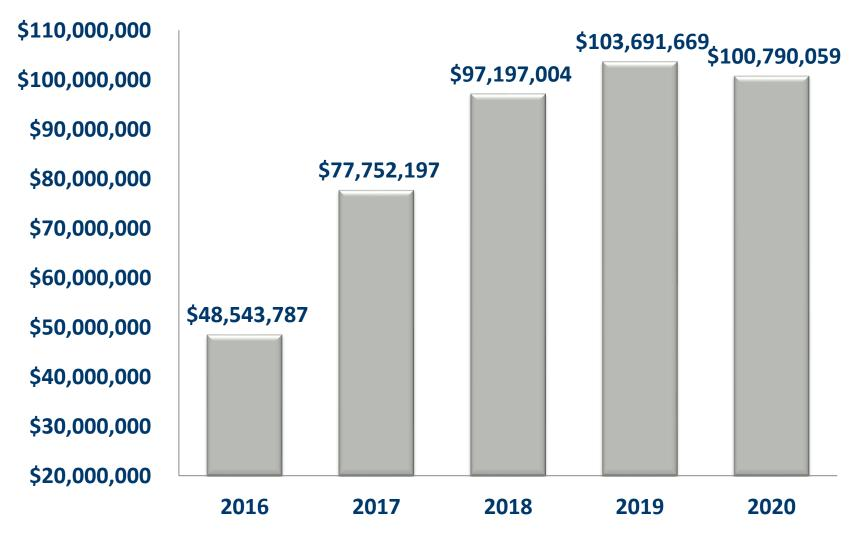
FY 16-20 Auxiliary Fund Balance



The fund balance represents 5.07% of unallocated expenditures and transfers.



FY 16-20 Notes & Bonds Payable



Wolford Arena Addition will likely add \$18.5 million in debt in FY 2023.



Questions

